

## **PURPOSE OF THIS FORM**

This form should be used when "blisters" are apparent on one or more panels of a Covana cover.

## PLEASE RETURN THIS FORM TO COVANA WITH THE FOLLOWING DOCUMENTS



- Photos of the defect (including photos of the escape hatch if affected)
- Proof of consumer purchase (Dealer sale invoice)
- Serial number of the unit
- This document duly completed (sections identified with for on pages 1 and 2)



## **RECOMMENDED TOOLS AND EQUIPMENT**

- Cell phone or digital camera
- A printed version of this form
- Pen

	UTIC		



Identify the affected panel(s) on the picture below

with an X

**Step 2:** Is the escape hatch damaged? Yes  $\square$  No  $\square$ 



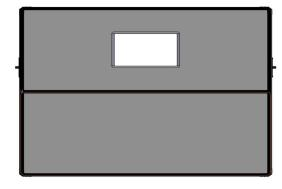
**HORIZON COVER** 

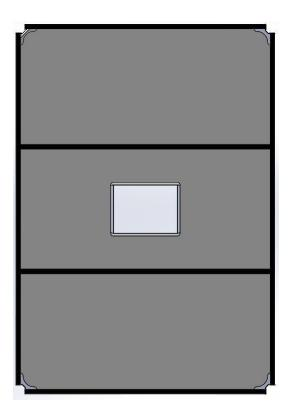


Step 1: Identify the affected panel(s) on the picture below

with an X

**Step 2:** Is the escape hatch damaged? Yes  $\square$  No  $\square$ 



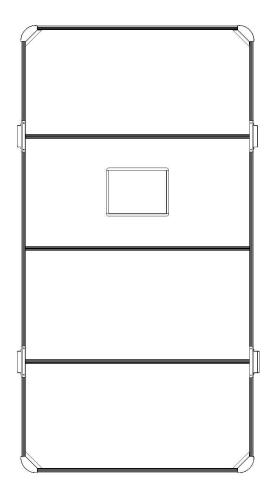




## 12' TO 15' LEGEND COVER



- 16' TO 20' LEGEND COVER
- Step 1: Identify the affected panel(s) on the picture below with an X
- **Step 2:** Is the escape hatch damaged? Yes  $\square$  No  $\square$



- Step 1: Identify the affected panel(s) on the picture below with an X
- **Step 2:** Is the escape hatch damaged? Yes  $\square$  No  $\square$
- Step 3: How many escape hatches are damaged?

1 🗆 2 🗆

